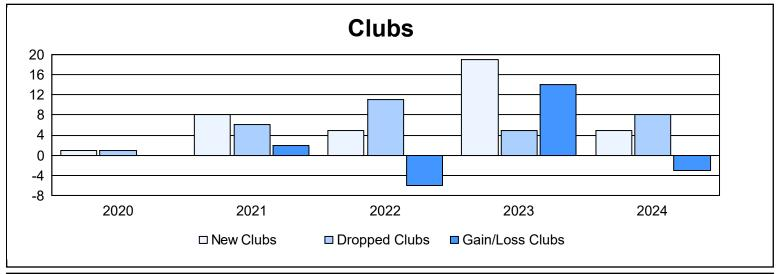
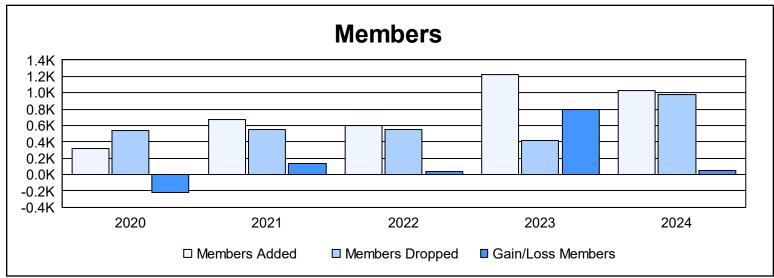
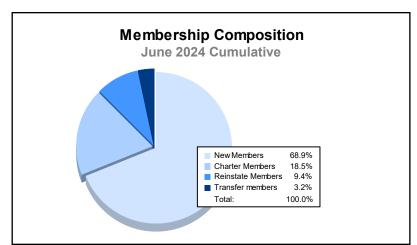
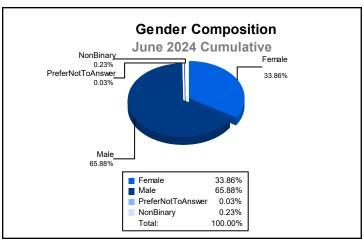
District 320 E As of June 2024 Cumulative

Year	New Clubs	Dropped Clubs	Gain/ Loss Clubs	New Members	Charter Members	Reinstate Members	Transfer Members	Total Member Added	Total Members Dropped	Gain/ Loss Members
2019-2020	1	1	0	190	65	52	15	322	543	-221
2020-2021	8	6	2	395	221	55	6	677	547	130
2021-2022	5	11	-6	452	115	23	8	598	555	43
2022-2023	19	5	14	523	669	18	12	1,222	422	800
2023-2024	5	8	-3	707	190	96	33	1,026	981	45
Average	8	6	1	453	252	49	15	769	610	159









MBR0065 Page 2 of 2 8/14/2024 5:23:33PM